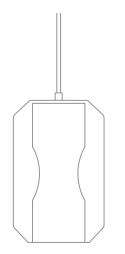



## LEE BRO

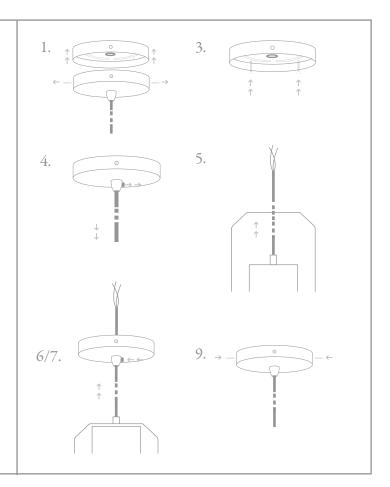


## CHAMBER



## ASSEMBLY

- 1. SEPARATE TOP PLATE FROM CEILING ROSE COVER BY **REMOVING SCREWS.**
- 2. TERMINATE ALL MAINS WIRES AT CONNECT POINT.
- MOUNT THE BACK PLATE TO THE CEILING USING SUITABLE FIXINGS. ALWAYS USE APPROPRIATE FIXINGS FOR THE CEILING MATERIAL YOU ARE FIXING TO.
- 4. LOOSEN THE CABLE GRIP SCREW AND REMOVE PENDANT CABLE AWAY FROM CEILING ROSE.
- 5. THREAD THE PENDANT CABLE THROUGH THE CRYSTAL VESSEL
- 6. THREAD THE PENDANT CABLE THROUGH THE CEILING ROSE AND ADJUST THE CABLE TO REQUIRED LENGTH.
- TIGHTEN THE CABLE GRIP SCREW ONCE AT CORRECT 7. LENGTH.
- CONNECT EACH MAINS WIRE AND PENDANT WIRE INTO ITS 8. CORRECT TERMINAL IN THE PROVIDED JUNCTION BOX.
- ATTACH THE CEILING ROSE COVER TO THE BACK PLATE USING 9. THE PROVIDED FOUR SCREWS.
- 10. FIT BULB INTO LAMP HOLDER (RECOMMENDED GOLF BALL BULB, MAX 40W).



Lee Broom, Electra House, 93 Rivington St, London, EC2A 3AY Tel + 44 (0)207 820 0742 info@leebroom.com www.leebroom.com