

## ILU

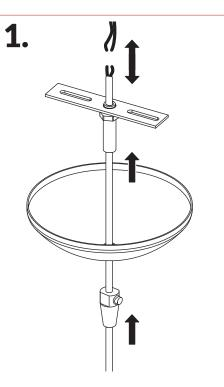
GM

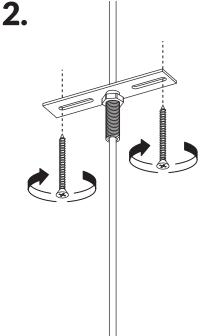
## **INSTALLATION MANUAL**

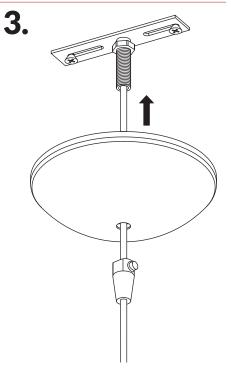
E26 / E27 (120V/220V)

Incandescent 60w max PLE-T Eco 42w max Incandescent 60w max PLE-T Eco 42w max

Incandescent 60w max PLE-T Eco 21w max









## **IMPORTANT**

Always shut off power to the circuit before starting installation work.



All products are manufactured to meet or exceed North American standards C22.-250, UL 1598, C22.2-12, C22.2.9, UL 153.

All preparation for installation of fixture is to be provided by the end user.

The description and measurements on this drawing are for information purposes only.

VISO inc // © 2014 // All rights reserved

For more information please call 1.416.461.8476 www.visoinc.com

