CTOLIGHTING

NIMBUS WALL

A showstopper which has the same 'quiet luxury' characterised by CTO designs. Developed exclusively by our artisans where crystal like crushed glass is combined with refined metalwork.

FINISH

bronze NIMWAOBZFG

satin brass NIMWAOSBFG

BULBS

240v - 1 x G9, 2.3w 2700k - LED ONLY 120v - 1 x G9, 2.3w 2700k - LED ONLY (no bulbs supplied)

WEIGHT

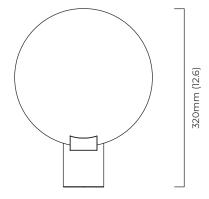
3kg (6.6lbs)

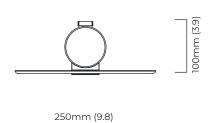
CERTIFICATION



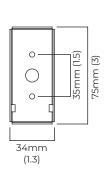








mounting plate dimensions



North America junction box cover

